
GARS Workshop

February 15,2022



Digital Modes for Amateur Radio (Part-1) Bob Hensey <u>K4VBM</u>

Dallas' Notes on installing K9DUR's UTCclock

Ray Andrews K9DUR - Amateur Radio Software

Download and Configuration

https://k9dur.us/misc_utilities.php

Scroll down until you find this:

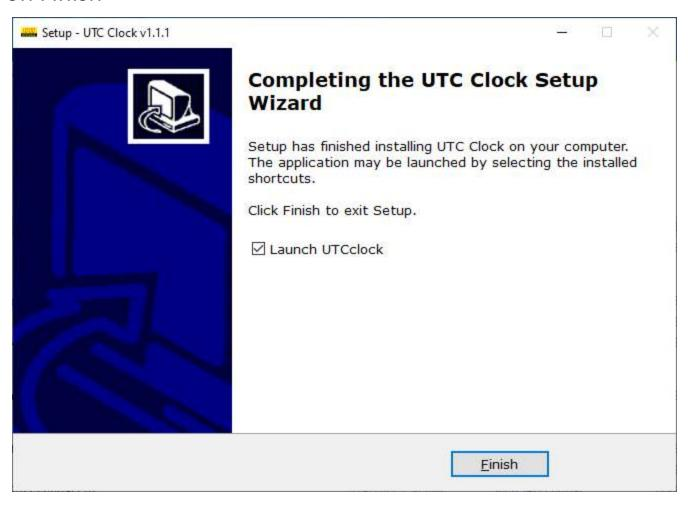
<u>UTCclock (v1.1.1 -- Released: 11/01/2020)</u> -- This program displays the current UTC time and/or your local time (as set in your PC). A programmable countdown timer (10-minute ID timer) is included.

<u>Download the User's Guide</u> for more information about the program.

After the file is downloaded, click on it to start the install

Take the defaults

Click on Finish



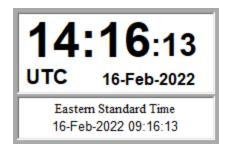
Donate if you want...

Check the box at the bottom



What you get

Right Click on the Clock to move it
Use the Hammer and Wrench icons to change settings



Note:

- This UTC clock uses your PCs system clock
- Use it with a service such as the Meinberg Network Time Protocol
- Put it in your Start Menu if you want it to start when you start your PC